1.0 EXECUTIVE SUMMARY

MOSTARDI PLATT conducted a Mercury and Air Toxics Standards (MATS) hydrogen chloride emissions test program for the Lansing Board of Water and Light at the Erickson Station on the Unit 1 Stack in Lansing, Michigan on May 4, 2021. This report summarizes the results of the test program and test methods used.

The test location, test date, and test parameters are summarized below.

TEST INFORMATION				
Test Location	Test Date	Test Parameters		
Unit 1 Stack	May 4, 2021	Hydrogen Chloride (HCI)		

The purpose of the test program was to document HCl emissions to qualify for the LEE designation as required by 40 CFR Part 63, Subpart UUUUU. Selected results of the test program are summarized below. A complete summary of emission test results follows the narrative portion of this report.

TEST RESULTS					
Test Location	Test Parameter	Emission Limits	LEE Emission Limits	Emission Rates	
Unit 1 Stack	HCI	≤0.002 lb/mmBtu	≤0.001 lb/mmBtu	0.0013 lb/mmBtu	

Emissions on lb/mmBtu basis were determined using a standard F_d -Factor of 9,820 dscf/mmBtu for sub-bituminous coal. Plant operating data as provided by Lansing Board of Water and Light is included in Appendix A.

For this test, Method 26 was utilized as allowed by Table 5 to Subpart UUUUU of Part 63 – Performance Testing Requirements rather than Method 26A as identified in the BWL test plan approval letter dated September 8, 2016. This method was used after request by the BWL to the state inspector Julie Brunner and the state test observer Regina Angelloti. The request was made due to a nesting pair of peregrine falcons that were diving dangerously low at the two testers on the stack as they would move around on the platform during testing set-up. The two falcons would sit on certain portions of an above platform railing and when the testers would move below them, they would become distressed and dive into the area. It was found that with minimal movement, the testers could safely perform the test using one port as allowed by Method 26 and the disturbance of the falcons was significantly minimalized.

The Stationary Source Audit Sample Program audit sample was obtained from ERA and analyzed by Mostardi Platt. The results of the audit sample were compared to the assigned value by ERA and found to be acceptable. The audit sample result and evaluation are appended to this report.

The identifications of the individuals associated with the test program are summarized below.

TEST PERSONNEL INFORMATION					
Location	ocation Address Contact				
Test Coordinator	Lansing Board of Water and Light 1232 Haco Drive P.O. Box 13007 Lansing, Michigan 48912	Mr. Nathan Hude Environmental Regulatory Compliance (517) 490-3069 (cell phone)			
Test Facility	Lansing Board of Water and Light Erickson Station 1201 S. Washington Ave. Lansing, Michigan 48910	nathan.hude@lbwl.com			
Testing Company Representative	Mostardi Platt 888 Industrial Drive Elmhurst, Illinois 60126	Mr. Paul F. Coleman Project Manager (630) 993-2100 (phone) pcoleman@mp-mail.com			

The test crew consisted of Messrs. D. Panek, J. Carlson, and P. Coleman of Mostardi Platt.

2.0 TEST METHODOLOGY

Emissions testing was conducted following the methods specified in 40CFR60, Appendix A. A schematic of the test section diagram is found in Appendix B and schematics of the sampling trains used are included in Appendix C. Calculation nomenclature and sample calculations are included in Appendix D. Laboratory analysis data are found in Appendix E. Copies of analyzer print-outs for each test run are included in Appendix F and field data sheets are found in Appendix G.

The following methodologies were used during the test program:

Method 1 Traverse Point Determination

Test measurement points were selected in accordance with Method 1. The characteristics of the measurement location are summarized below.

TEST POINT INFORMATION					
Upstream Downstream Number of Location Diameters Diameters Test Parameter Sampling Points					
Unit 1 Stack	7.9	11.3	HCI	12	

Method 2 Volumetric Flowrate Determination

Gas velocity was measured following Method 2, for purposes of calculating stack gas volumetric flow rate. An S-type pitot tube, differential pressure gauge, thermocouple and temperature readout were used to determine gas velocity at each sample point. All of the equipment used was calibrated in accordance with the specifications of the Method. Calibration data are presented in Appendix H.

Method 3A Oxygen (O₂)/Carbon Dioxide (CO₂) Determination

Stack gas molecular weight was determined in accordance with Method 3A. An ECOM analyzer was used to determine stack gas oxygen and carbon dioxide content and, by difference, nitrogen content. All of the equipment used was calibrated in accordance with the specifications of the Method. Calibration data are presented in Appendix H and copies of the gas cylinder certifications are found in Appendix I.

Method 26 Hydrogen Chloride (HCI) Determination

Stack gas HCl concentrations and emission rates were determined in accordance with Method 26, 40CFR60, Appendix A. An Environmental Supply Company sampling train was used to sample stack gas, in the manner specified in the Method. Analyses of the samples collected were conducted at the Elmhurst, Illinois laboratory of Mostardi Platt. Sample analysis data are found in Appendix E. All of the equipment used was calibrated in accordance with the specifications of the Method. Calibration data are presented in Appendix H.

	•		
			·

3.0 TEST RESULT SUMMARIES

Client:

Lansing Board of Water and Light

Facility:

Erickson Station

Test Location: Unit 1 Stack

Test Method: 26 MATS

lest Method: 26 MAIS						
Source Condition	High Load	High Load	High Load			
Date	5/4/21	5/4/21	5/4/21			
Start Time	9:00	10:25	11:45			
End Time	10:00	11:25	12:45			
	Run 1	Run 2	Run 3	Average		
Sí	tack Conditions	}				
Average Gas Temperature, °F	328.0	330.5	331.8	330.1		
Flue Gas Moisture, percent by volume	11.7%	11.8%	12.8%	12.1%		
Average Flue Pressure, in. Hg	28.43	28.43	28.43	28.43		
Gas Sample Volume, dscf	43.773	44.342	44.142	44.086		
Average %CO ₂ by volume, dry basis	13.7	14.2	14.1	14.0		
Average %O ₂ by volume, dry basis	5.4	5.1	5.1	5.2		
Standard Fuel Factor Fd, dscf/mmBtu	9,820.0	9,820.0	9,820.0	9,820.0		
Hydrogen Chloride (HCI) Emissions						
ug of sample collected	2908.00	1491.00	1763.00	2054.00		
ppm	1.55	0.78	0.93	1.09		
mg/dscm	2.35	1.19	1.41	1.65		
lb/mmBtu (Standard Fd Factor)	0.0019	0.0010	0.0011	0.0013		

4.0 CERTIFICATION

MOSTARDI PLATT is pleased to have been of service to Lansing Board of Water and Light. If you have any questions regarding this test report, please do not hesitate to contact us at 630-993-2100.

CERTIFICATION

MOSTARDI PLATT

As project manager, I hereby certify that this test report represents a true and accurate summary of emissions test results and the methodologies employed to obtain those results, and the test program was performed in accordance with the methods specified in this test report.

Paul F. Coleman

Program Manager

Author Banach

Quality Assurance

APPENDICES

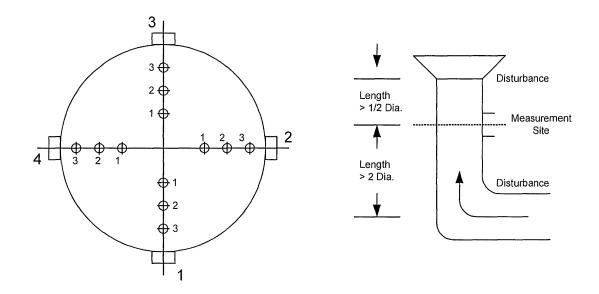
Appendix A - Plant Operating Data

Erickson 2021 Q2 MATS HCl Testing Operating Load

	T
Date/Time	UNIT01 MW Value
05/04/2021 09:00	164
05/04/2021 09:15	164
05/04/2021 09:30	164
05/04/2021 09:45	164
05/04/2021 10:00	164
05/04/2021 10:15	164
05/04/2021 10:30	164
05/04/2021 10:45	164
05/04/2021 11:00	164
05/04/2021 11:15	164
05/04/2021 11:30	164
05/04/2021 11:45	164
05/04/2021 12:00	164
05/04/2021 12:15	164
05/04/2021 12:30	164
05/04/2021 12:45	164

Appendix B - Test Section Diagram

EQUAL AREA TRAVERSE FOR ROUND DUCTS



Job: Lansing Board of Water and Light

Date: May 4, 2021

Test Location: Unit 1 Stack

Stack Diameter: 17.0 feet

Stack Area: 226.980 feet squared

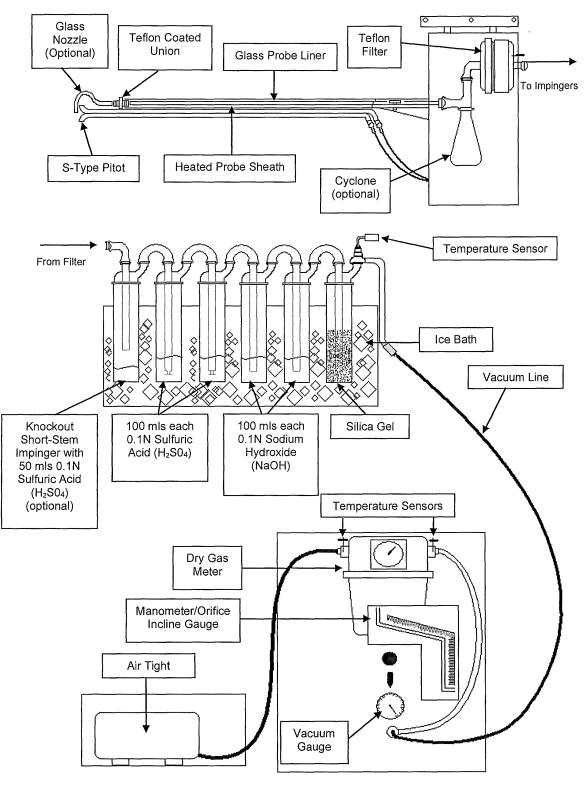
No. Points Across Diameter: 6

No. of Ports: 4

Port Length: 78 inches

Appendix C - Sample Train Diagrams

USEPA Modified Method 26 – HCI Sample Train Diagram

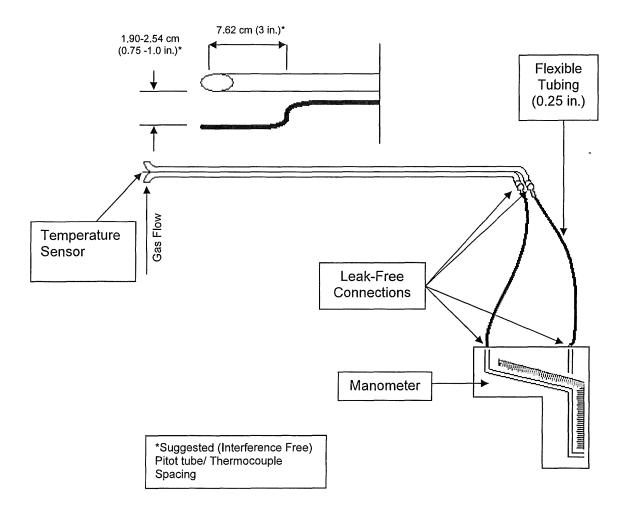


ATD-066A USEPA Modified Method 26

Rev. 0.0

12/21/2016

USEPA Method 2 – Type S Pitot Tube Manometer Assembly



USEPA Method 3A - Integrated Oxygen/Carbon Dioxide Sample Train Diagram Utilizing ECOM To Measure from Sample Exhaust

